

LDC status



Inclusion: 1971

Reports and resolutions



Inclusion

CDP report: 1971

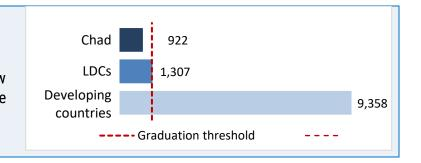
GA resolution: A/RES/2768(XXVI)

Key figures*

* Data from the 2024 triennial review

Gross national income (GNI) per capita*





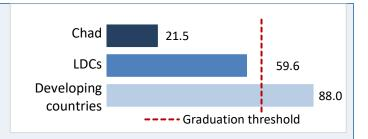
Human assets index (HAI)*



Value: 21.5

Thresholds

Inclusion: 60.0 or below Graduation: 66.0 or above



HAI indicators*

Under-five mortality rate

•

Value: 102.9 Index: 43.7

Source: UN IAG for Child Mortality Estimation

Prevalence of stunting

Value: 32.3 Index: 40.4

Source: UNICEF/WHO/World Bank Joint Child

Malnutrition Estimates

Maternal mortality rate



Value: 1,063 Index: 11.4

Source: UN IAG for Maternal Mortality

Lower secondary education completion rate



Value: 18.1 Index: 9.0 Source: UNESCO

Adult literacy rate



Value: 27.3 Index: 3.0 Source: UNESCO

Gender parity index for lower secondary education completion



Value: 0.5 Index: 21.8 Source: UNESCO


Economic and environmental vulnerability index (EVI)*



Value: 50.2

Thresholds

Inclusion: 36.0 or above Graduation: 32.0 or below



EVI indicators*

Share of agriculture, forestry and fishing in GDP

S

Value: 32.3 Index: 53.0

Source: UN/DESA, Statistics Division

Remoteness and landlockedness

Value: 55.1 Index: 56.4

Source: CDP Secretariat

Merchandise export concentration



Value: 8.7 Index: 79.1 Source: UNCTAD

Instability of exports of goods and services



Value: 8.4 Index: 16.8

Source: UN/DESA, Statistics Division

Share of population in low elevated coastal zones



Value: 0.0 Index: 0.0 Source: CIESIN

Share of population living in drylands

*4

Value: 89.8 Index: 89.8

Source: CDP Secretariat

Instability of agricultural production



Value: 6.4 Index: 26.5 Source: FA0

Victims of disasters



Value: 4.83 Index: 80.1 Source: UNDRR