

LDC status



Inclusion: 1975

Reports and resolutions



Inclusion


CDP report: 1975

ECOSOC resolution: E/1976(LIX)
GA resolution: A/RES/3487(XXX)

Key figures*

* Data from the 2024 triennial review

Gross national income (GNI) per capita*



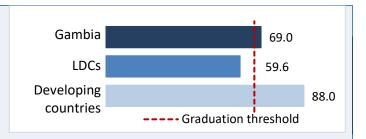
Human assets index (HAI)*



Value: 69.0

Thresholds

Inclusion: 60.0 or below Graduation: 66.0 or above



HAI indicators*

Under-five mortality rate

Value: 45.6 Index: 78.4

Source: UN IAG for Child Mortality Estimation

Prevalence of stunting

Value: 13.6 Index: 77.8

Source: UNICEF/WHO/World Bank Joint Child

Malnutrition Estimates

Maternal mortality rate



Value: 458 Index: 62.1

Source: UN IAG for Maternal Mortality

Lower secondary education completion rate

Value: 55.7 Index: 50.7 Source: UNESCO

Adult literacy rate

Value: 58.7 Index: 44.9 Source: UNESCO

Gender parity index for lower secondary education completion



Value: 1.1 Index: 100.0 Source: UNESCO


Economic and environmental vulnerability index (EVI)*



Value: 45.5

Thresholds

Inclusion: 36.0 or above Graduation: 32.0 or below



EVI indicators*

Share of agriculture, forestry and fishing in GDP

SE,

Value: 24.0 Index: 38.9

Source: UN/DESA, Statistics Division

Remoteness and landlockedness

Value: 46.4 Index: 45.5

Source: CDP Secretariat

Merchandise export concentration



Value: 7.4 Index: 56.5 Source: UNCTAD

Instability of exports of goods and services



Value: 15.6 Index: 31.2

Source: UN/DESA, Statistics Division

Share of population in low elevated coastal zones



Value: 4.3 Index: 12.3 Source: CIESIN

Share of population living in drylands

*4

Value: 12.9 Index: 12.9

Source: CDP Secretariat

Instability of agricultural production



Value: 16.7 Index: 84.7 Source: FAO

Victims of disasters



Value: 6.26 Index: 84.7 Source: UNDRR