

LDC status



Inclusion: 1986

Graduation: Recommended for graduation by the CDP, under consideration by ECOSOC

Reports and resolutions



Inclusion

CDP reports: 1985, 1986

ECOSOC resolutions: E/1984/58, E/DEC/1986/153

GA resolution: A/RES/41/186

Graduation

CDP reports: 2003, 2006, 2009, 2012, 2015, 2018, 2021, 2024 ECOSOC resolution: E/RES/2018/27, E/RES/2021/11, E/2024/L.11

Impact assessment: 2009, 2015, 2018

Vulnerability profile: 2009, 2015, 2015 Note by UNSD, 2018

Country statements: 2015 CDP EGM, 2018 CDP EGM, 2018 CDP Plenary Country presentation: 2009 CDP EGM, 2015 CDP EGM presentation

Key figures*

* Data from the 2021 triennial review

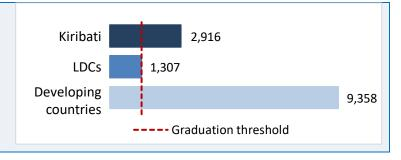
Gross national income (GNI) per capita*



Value \$2,916

Thresholds:

Inclusion: \$1,088 or below Graduation: \$1,306 or above



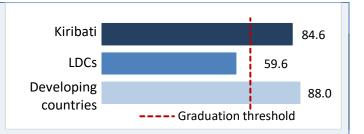
Human assets index (HAI)*



Value: 84.6

Thresholds

Inclusion: 60.0 or below Graduation: 66.0 or above



HAI indicators*

Under-five mortality rate

Value: 56.4 Index: 71.9

Source: UN IAG for Child Mortality Estimation

Prevalence of stunting



Value: 14.2 Index: 76.6

Source: UNICEF/WHO/World Bank Joint Child

Malnutrition Estimates

Maternal mortality rate



Value: 76 Index: 94.0

Source: UN IAG for Maternal Mortality

Lower secondary education completion rate



Value: 80.0 Index: 77.7 Source: UNESCO

Adult literacy rate

Value: 90.6 Index: 87.5

Source: Kiribati MoF

Gender parity index for lower secondary education completion



Value: 1.3 Index: 100.0 Source: UNESCO


Economic and environmental vulnerability index (EVI)*



Value: 53.6

Thresholds

Inclusion: 36.0 or above Graduation: 32.0 or below



EVI indicators*

Share of agriculture, forestry and fishing in GDP



Value: 24.3 Index: 39.6

Source: UN/DESA, Statistics Division

Remoteness and landlockedness

 \sim

Value: 75.9 Index: 82.4

Source: CDP Secretariat

Merchandise export concentration



Value: 9.3 Index: 87.6 Source: UNCTAD

Instability of exports of goods and services



Value: 28.8 Index: 57.6

Source: UN/DESA, Statistics Division

Share of population in low elevated coastal zones



Value: 95.2 Index: 100.0 Source: CIESIN

Share of population living in drylands



Value: 4.5 Index: 4.5

Source: CDP Secretariat

Instability of agricultural production



Value: 8.0 Index: 34.9 Source: FA0

Victims of disasters

4

Value: 0.17 Index: 21.9 Source: UNDRR