

LDC status



Inclusion: 1971

Reports and resolutions



Inclusion

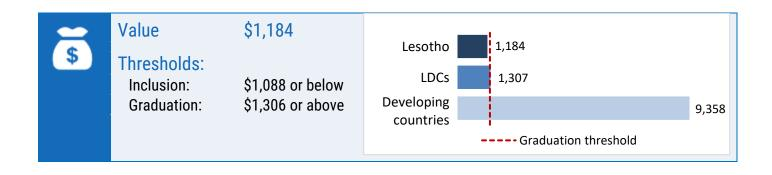
CDP report: 1971

GA resolution: A/RES/2768(XXVI)

Key figures*

* Data from the 2024 triennial review

Gross national income (GNI) per capita*



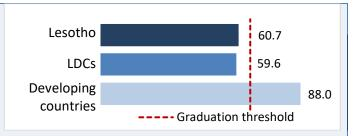
Human assets index (HAI)*



Value: 60.7

Thresholds

Inclusion: 60.0 or below Graduation: 66.0 or above



HAI indicators*

Under-five mortality rate

Value: Index:

Index: 62.3

72.2

Source: UN IAG for Child Mortality Estimation

Prevalence of stunting

Value: 31.8 Index: 41.4

Source: UNICEF/WHO/World Bank Joint Child

Malnutrition Estimates

Maternal mortality rate



Value: 566 Index: 53.0

Source: UN IAG for Maternal Mortality

Lower secondary education completion rate

Value: 38.1 Index: 31.2 Source: UNESCO

Adult literacy rate

Value: 82.0 Index: 76.0 Source: UNESCO

Gender parity index for lower secondary education completion



Value: 1.8 Index: 100.0 Source: UNESCO

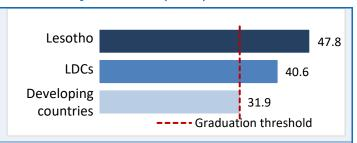
Economic and environmental vulnerability index (EVI)*



Value: 47.8

Thresholds

Inclusion: 36.0 or above Graduation: 32.0 or below



EVI indicators*

Share of agriculture, forestry and fishing in GDP



Value: 6.6 Index: 9.5

Source: UN/DESA, Statistics Division

Remoteness and landlockedness

 \sim

Value: 89.2 Index: 99.1

Source: CDP Secretariat

Merchandise export concentration



Value: 7.9 Index: 65.4 Source: UNCTAD

Instability of exports of goods and services



Value: 12.2 Index: 24.3

Source: UN/DESA, Statistics Division

Share of population in low elevated coastal zones



Value: 0.0 Index: 0.0 Source: CIESIN

Share of population living in drylands



Value: 68.6 Index: 68.6

Source: CDP Secretariat Instability of agricultural production

Value: 6.3 Index: 26.1 Source: FAO

Victims of disasters



Value: 8.19 Index: 89.4 Source: UNDRR