

## LDC status



Inclusion: 1971

## Reports and resolutions



Inclusion

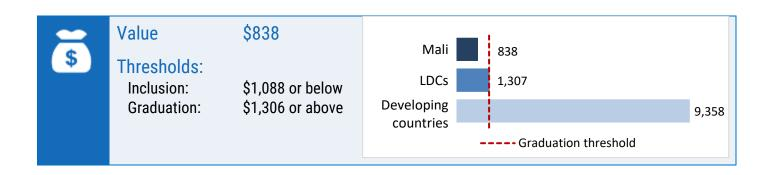
CDP report: 1971

GA resolution: A/RES/2768(XXVI)

# Key figures\*

\* Data from the 2024 triennial review

### Gross national income (GNI) per capita\*



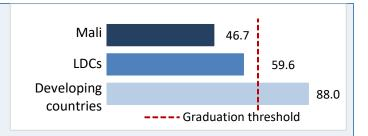
### Human assets index (HAI)\*



Value: 46.7

**Thresholds** 

Inclusion: 60.0 or below Graduation: 66.0 or above



### **HAI** indicators\*

### Under-five mortality rate

Value: 93.8 Index: 49.2

Source: UN IAG for Child Mortality Estimation

### Prevalence of stunting



Value: 23.8 Index: 57.4

Source: UNICEF/WHO/World Bank Joint Child

Malnutrition Estimates

### Maternal mortality rate



Value: 440 Index: 63.6

Source: UN IAG for Maternal Mortality

### Lower secondary education completion rate



Value: 28.1 Index: 20.1 Source: UNESCO

### Adult literacy rate



Value: 30.8 Index: 7.7 Source: UNESCO

### Gender parity index for lower secondary education completion



Value: 0.9 Index: 82.3 Source: UNESCO

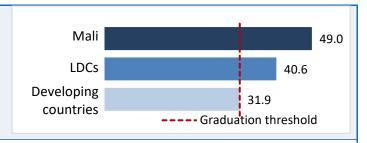
### Economic and environmental vulnerability index (EVI)\*



Value: 49.0

**Thresholds** 

Inclusion: 36.0 or above Graduation: 32.0 or below



### **EVI indicators\***

### Share of agriculture, forestry and fishing in GDP



Value: 38.3 Index: 63.3

Source: UN/DESA, Statistics Division

### Remoteness and landlockedness



Value: 59.3 Index: 61.7

Source: CDP Secretariat

#### Merchandise export concentration



Value: 8.9 Index: 82.3 Source: UNCTAD

### Instability of exports of goods and services



Value: 4.5 Index: 9.0

Source: UN/DESA, Statistics Division

### Share of population in low elevated coastal zones



Value: 0.0 Index: 0.0 Source: CIESIN

### Share of population living in drylands



Value: 84.5 Index: 84.5

Source: CDP Secretariat

#### Instability of agricultural production



Value: 5.3 Index: 20.3 Source: FA0

#### Victims of disasters



Value: 2.82 Index: 70.7 Source: UNDRR