

LDC status



Inclusion: 1977

Graduation: 2007

Reports and resolutions



Inclusion

CDP reports: 1975, 1977

GA resolution: A/RES/31/17, A/RES/32/99

Graduation

CDP reports: 1991, 1994, 1997, 2000, 2003, 2008, 2009, 2012

ECOSOC resolutions: E/RES/1997/223, E/RES/2003/281, E/RES/2004/3, E/RES/2004/67,

E/RES/2008/12

GA resolution: A/RES/59/210

Vulnerability profile: 2015

Monitoring reports: 2009, 2012

Country report: 2007

Key figures*

* Data from the 2024 triennial review

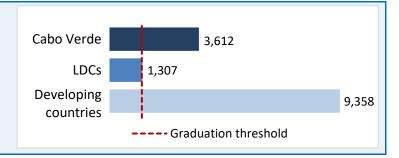
Gross national income (GNI) per capita*



Value: \$3,612

Thresholds

Inclusion: \$1,088 or below Graduation: \$1,306 or above



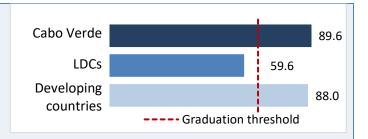
Human assets index (HAI)*



Value: 89.6

Thresholds

Inclusion: 60.0 or below **Graduation:** 66.0 or above



HAI indicators*

Under-five mortality rate

Value: 12.3 Index: 98.6

Source: **UN IAG for Child Mortality Estimation**

Prevalence of stunting

Value: 9.4 Index: 86.2

Source: UNICEF/WHO/World Bank Joint Child

Malnutrition Estimates

Maternal mortality rate



Value: 42 96 9 Index:

Source: **UN IAG for Maternal Mortality**

Lower secondary education completion rate

Value: 71.0 Index: 67.8

Source: Global Partnership for Education

Adult literacy rate

91.0 Value: Index: 88.0 Source: **UNESCO**

Gender parity index for lower secondary education completion

Value: 1.2 Index: 100.0

Source: **Global Partnership for Education**

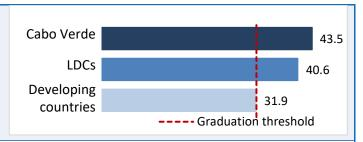
Economic and environmental vulnerability index (EVI)*



Value: 43.5

Thresholds

Inclusion: 36.0 or above Graduation: 32.0 or below



EVI indicators*

Share of agriculture, forestry and fishing in GDP



Value: 4.9 Index:

Source: UN/DESA, Statistics Division

Remoteness and landlockedness

Value: 46.7 Index: 45.9

Source: **CDP Secretariat**

Merchandise export concentration



Value: 8.2 Index: 70.2 Source: **UNCTAD**

Instability of exports of goods and services



Value: 19.2 Index: 38.5

Source: UN/DESA, Statistics Division

Share of population in low elevated coastal zones



Value: 6.5 Index: 18.4 Source: **CIESIN**

Share of population living in drylands

Value: 100.0 Index: 100.0 Source: **CDP Secretariat**

Instability of agricultural production Value: 5.2



Index: 19.8 Source: FAO

Victims of disasters



Value: 0.82 Index: 49.0 Source: **UNDRR**