

LDC status



Inclusion:

1975

Graduation:

Recommended for graduation by CDP and ECOSOC, GA consideration

forthcoming

Reports and resolutions



Inclusion

CDP reports: 1991

GA resolution: A/RES/46/206

Graduation

CDP reports: 2021, 2024 ECOSOC resolution: E/2024/L.11

Impact assessment: 2024 Vulnerability profile: 2024

Country statement: 2024 CDP EGM statement, 2024 CDP Plenary statement

Key figures*

* Data from the 2024 triennial review

Gross national income (GNI) per capita*

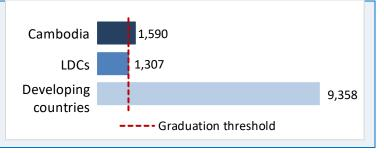


Value

\$1,590

Thresholds:

Inclusion \$1,088 or below Graduation \$1,306 or above



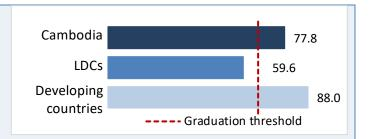
Human assets index (HAI)*



Value: 77.8

Thresholds

Inclusion: 60.0 or below Graduation: 66.0 or above



HAI indicators*

Under-five mortality rate

Value: 23.7 Index: 91.7

Source: UN IAG for Child Mortality Estimation

Prevalence of stunting

Value: 22.3 Index: 60.4

Source: UNICEF/WHO/World Bank Joint Child

Malnutrition Estimates

Maternal mortality rate



Value: 218 Index: 82.2

Source: UN IAG for Maternal Mortality

Lower secondary education completion rate



Value: 58.6 Index: 54.0 Source: UNESCO

Adult literacy rate



Value: 83.8 Index: 78.4 Source: UNESCO

Gender parity index for lower secondary education completion



Value: 1.2 Index: 100.0 Source: UNESCO

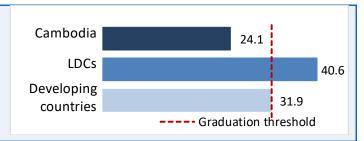
Economic and environmental vulnerability index (EVI)*



Value: 24.1

Thresholds

Inclusion: 36.0 or above Graduation: 32.0 or below



EVI indicators*

Share of agriculture, forestry and fishing in GDP

S

Value: 24.1 Index: 39.1

Source: UN/DESA, Statistics Division

Remoteness and landlockedness

Value: 43.8 Index: 42.2

Source: CDP Secretariat

Merchandise export concentration



Value: 6.0 Index: 33.0 Source: UNCTAD

Instability of exports of goods and services



Value: 10.2 Index: 20.5

Source: UN/DESA, Statistics Division

Share of population in low elevated coastal zones



Value: 2.0 Index: 5.7 Source: CIESIN

Share of population living in drylands

**

Value: 0.0 Index: 0.0

Source: CDP Secretariat

Instability of agricultural production



Value: 6.6 Index: 27.8 Source: FAO

Victims of disasters



Value: 0.21 Index: 24.6 Source: UNDRR