

LDC status



Inclusion: 1971

Graduation: Met the criteria for the first time in 2024

Reports and resolutions



Inclusion

CDP report: 1971

GA resolution: A/RES/2768(XXVI)

Graduation

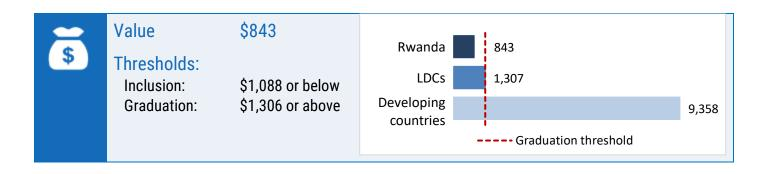
CDP report: 2024

ECOSOC resolution: E/2024/L.11

Key figures*

* Data from the 2024 triennial review

Gross national income (GNI) per capita*



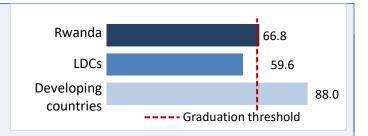
Human assets index (HAI)*



Value: 66.8

Thresholds

Inclusion: 60.0 or below Graduation: 66.0 or above



HAI indicators*

Under-five mortality rate

Value: 38.0 Index: 83.0

Source: UN IAG for Child Mortality Estimation

Prevalence of stunting



Value: 29.8 Index: 45.4

Source: UNICEF/WHO/World Bank Joint Child

Malnutrition Estimates

Maternal mortality rate



Value: 259 Index: 78.8

Source: UN IAG for Maternal Mortality

Lower secondary education completion rate



Value: 33.1 Index: 25.6 Source: UNESCO

Adult literacy rate



Value: 75.9 Index: 67.9 Source: UNESCO

Gender parity index for lower secondary education completion



Value: 1.1 Index: 100.0 Source: UNESCO


Economic and environmental vulnerability index (EVI)*



Value: 28.2

Thresholds

Inclusion: 36.0 or above Graduation: 32.0 or below



EVI indicators*

Share of agriculture, forestry and fishing in GDP



Value: 27.3 Index: 44.6

Source: UN/DESA, Statistics Division

Remoteness and landlockedness



Value: 70.2 Index: 75.2

Source: CDP Secretariat

Merchandise export concentration



Value: 7.4 Index: 56.2 Source: UNCTAD

Instability of exports of goods and services



Value: 6.1 Index: 12.2

Source: UN/DESA, Statistics Division

Share of population in low elevated coastal zones



Value: 0.0 Index: 0.0 Source: CIESIN

Share of population living in drylands



Value: 0.0 Index: 0.0

Source: CDP Secretariat

Instability of agricultural production



Value: 7.4 Index: 31.7 Source: FA0

Victims of disasters



Value: 0.07 Index: 5.9 Source: UNDRR