

Country profile:

Solomon Islands

LDC status



Inclusion: 199

Graduation: Scheduled to graduate in 2027

Reports and resolutions



Inclusion

CDP report: 1991

GA resolution: A/RES/46/206

Graduation

CDP reports: 2015, 2018, 2023

ECOSOC resolution: E/RES/2018/27, E/RES/2023/10 GA resolution: A/RES/73/133, A/RES/77/323

Impact assessment: 2018, 2024 update

Vulnerability profile: 2018

Country statements: 2018 CDP EGM, 2018 CDP Plenary

Monitoring reports: 2020, 2021, 2022, 2023, 2023 CDP crisis assessment, 2024

Key figures*

* Data from the 2024 triennial review

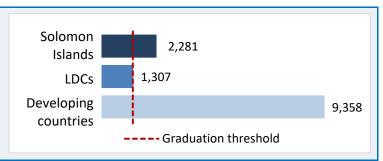
Gross national income (GNI) per capita*



Value: \$2,281

Thresholds

Inclusion: \$1,088 or below Graduation: \$1,306 or above



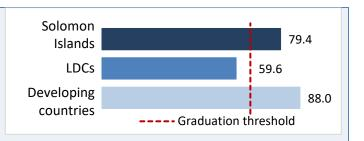
Human assets index (HAI)*



Value: 79.4

Thresholds

Inclusion: 60.0 or below Graduation: 66.0 or above



HAI indicators*

Under-five mortality rate

Value: 18.3 Index: 95.0

Source: UN IAG for Child Mortality Estimation

Prevalence of stunting

Value: 29.8 Index: 45.4

Source: UNICEF/WHO/World Bank Joint Child

Malnutrition Estimates

Maternal mortality rate



Value: 122 Index: 90.2

Source: UN IAG for Maternal Mortality

Lower secondary education completion rate

Value: 70.4 Index: 67.1 Source: UNESCO

Adult literacy rate

Value: 84.1 Index: 78.8

Source: Solomon Island Census report

Gender parity index for lower secondary education completion



Value: 1.1 Index: 100.0 Source: UNESCO


Economic and environmental vulnerability index (EVI)*



Value: 49.6

Thresholds

Inclusion: 36.0 or above Graduation: 32.0 or below



EVI indicators*

Share of agriculture, forestry and fishing in GDP



Value: 33.7 Index: 55.5

Source: UN/DESA, Statistics Division

Remoteness and landlockedness

 \sim

Value: 76.9 Index: 83.6

Source: CDP Secretariat

Merchandise export concentration



Value: 8.6 Index: 77.5 Source: UNCTAD

Instability of exports of goods and services



Value: 8.1 Index: 16.2

Source: UN/DESA, Statistics Division

Share of population in low elevated coastal zones



Value: 17.9 Index: 51.0 Source: CIESIN

Share of population living in drylands

*4

Value: 0.0 Index: 0.0

Source: CDP Secretariat

Instability of agricultural production



Value: 7.1 Index: 30.0 Source: FA0

Victims of disasters



Value: 5.67 Index: 82.9 Source: UNDRR