

## LDC status



Inclusion: 1971

## Reports and resolutions



Inclusion


CDP report: 1971

GA resolution: A/RES/2768(XXVI)

# Key figures\*

\* Data from the 2024 triennial review

### Gross national income (GNI) per capita\*



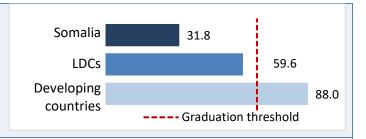
### Human assets index (HAI)\*



Value: 31.8

**Thresholds** 

Inclusion: 60.0 or below Graduation: 66.0 or above



### **HAI indicators\***

### Under-five mortality rate

÷

Value: 106.1 Index: 41.7

Source: UN IAG for Child Mortality Estimation

#### Prevalence of stunting



Value: 18.0 Index: 69.0

Source: UNICEF/WHO/World Bank Joint Child

Malnutrition Estimates

### Maternal mortality rate



Value: 621 Index: 48.5

Source: UN IAG for Maternal Mortality

### Lower secondary education completion rate

Value: 19.5 Index: 10.5 Source: UNESCO

### Adult literacy rate

Value: 41.0 Index: 21.4 Source: UNESCO

### Gender parity index for lower secondary education completion



Value: 0.4 Index: 0.0 Source: UNESCO


### Economic and environmental vulnerability index (EVI)\*



Value: 54.4

**Thresholds** 

Inclusion: 36.0 or above Graduation: 32.0 or below



### **EVI indicators\***

### Share of agriculture, forestry and fishing in GDP

SE,

Value: 60.2 Index: 100.0

Source: UN/DESA, Statistics Division

### Remoteness and landlockedness

X

Value: 54.6 Index: 55.8

Source: CDP Secretariat

### Merchandise export concentration

្តាំ

Value: 8.1 Index: 68.5 Source: UNCTAD

#### Instability of exports of goods and services



Value: 8.3 Index: 16.6

Source: UN/DESA, Statistics Division

### Share of population in low elevated coastal zones



Value: 3.5 Index: 10.1 Source: CIESIN

### Share of population living in drylands

\*4

Value: 97.0 Index: 97.0

Source: CDP Secretariat

### Instability of agricultural production



Value: 3.2 Index: 9.0 Source: FAO

#### Victims of disasters



Value: 4.30 Index: 78.1 Source: UNDRR