

LDC status



Inclusion: 1971

Graduation: Met the criteria for the first time in 2024

Reports and resolutions



Inclusion

CDP report: 1971

GA resolution: A/RES/2768(XXVI)

Graduation

CDP report: 2024

ECOSOC resolution: E/2024/L.11

Key figures*

* Data from the 2024 triennial review

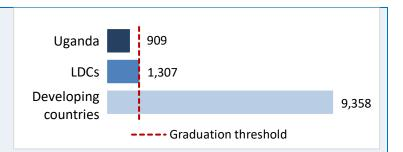
Gross national income (GNI) per capita*



Value \$909

Thresholds:

Inclusion: \$1,088 or below Graduation: \$1,306 or above



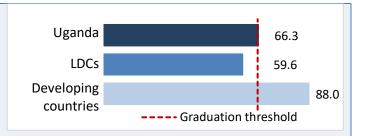
Human assets index (HAI)*



Value: 66.3

Thresholds

Inclusion: 60.0 or below Graduation: 66.0 or above



HAI indicators*

Under-five mortality rate

Valu Inde

Value: 40.5 Index: 81.5

Source: UN IAG for Child Mortality Estimation

Prevalence of stunting

Value: 23.4 Index: 58.2

Source: UNICEF/WHO/World Bank Joint Child

Malnutrition Estimates

Maternal mortality rate



Value: 284 Index: 76.6

Source: UN IAG for Maternal Mortality

Lower secondary education completion rate

Value: 27.8 Index: 19.8 Source: UNESCO

Adult literacy rate

Value: 80.6 Index: 74.1 Source: UNESCO

Gender parity index for lower secondary education completion

†=**†**

Value: 0.9 Index: 87.8 Source: UNESCO


Economic and environmental vulnerability index (EVI)*



Value: 28.2

Thresholds

Inclusion: 36.0 or above Graduation: 32.0 or below



EVI indicators*

Share of agriculture, forestry and fishing in GDP

SE,

Value: 26.5 Index: 43.2

Source: UN/DESA, Statistics Division

Remoteness and landlockedness

X

Value: 68.6 Index: 73.2

Source: CDP Secretariat

Merchandise export concentration



Value: 7.3 Index: 55.1 Source: UNCTAD

Instability of exports of goods and services

Value: 5.0 Index: 10.0

Source: UN/DESA, Statistics Division

Share of population in low elevated coastal zones



Value: 0.0 Index: 0.0 Source: CIESIN

Share of population living in drylands

*4

Value: 3.1 Index: 3.1

Source: CDP Secretariat

Instability of agricultural production



Value: 7.0 Index: 29.8 Source: FA0

Victims of disasters



Value: 0.10 Index: 11.6 Source: UNDRR