

## LDC status



Inclusion: 1991

Graduation: Met the criteria for the first time in 2021

## Reports and resolutions



Inclusion

CDP reports: 1987, 1988, 1991 ECOSOC resolution: E/1987/109 GA resolution: A/RES/46/206


Graduation

CDP report: 2021

# Key figures\*

\* Data from the 2021 triennial review

### Gross national income (GNI) per capita\*



### Human assets index (HAI)\*




Value: 67.1

Thresholds

Inclusion: 62.0 or below

Graduation: 66.0 or above



### **HAI indicators\***

### Under-five mortality rate

÷

Value: 61.7 Index: 68.7

Source: UN IAG for Child Mortality Estimation

### Prevalence of stunting

Value: 32.9 Index: 39.2

Source: UNICEF/WHO/World Bank Joint Child

**Malnutrition Estimates** 

### Maternal mortality rate



Value: 213 Index: 82.6

Source: UN IAG for Maternal Mortality

### Gross secondary school enrolment ratio

Value: 46.4 Index: 40.4

Source: Zambia MoGE

### Adult literacy rate

Value: 86.7 Index: 82.3 Source: UNESCO

### Gender parity index for gross secondary school enrolment



Value: 0.94 Index: 89.2 Source: CDP

### Economic and environmental vulnerability index (EVI)\*

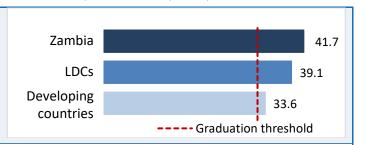


Value: 41.7

**Thresholds** 

Inclusion: 36.0 or above

Graduation: 32.0 or below



### **EVI indicators\***

### Share of agriculture, forestry and fishing in GDP



Value: 3.6 Index: 4.4

Source: UN/DESA, Statistics Division

### Remoteness and landlockedness



Value: 80.6 Index: 88.3 Source: CDP

### Merchandise export concentration



Value: 0.67 Index: 67.2 Source: UNCTAD

### Instability of exports of goods and services



Value: 8.4 Index: 16.8

Source: UN/DESA, Statistics Division

#### Share of population in low elevated coastal zones



Value: 0.0 Index: 0.0 Source: CIESIN

### Share of population living in drylands

\*4

Value: 45.9 Index: 45.9 Source: CDP

#### Instability of agricultural production



Value: 7.7 Index: 33.6 Source: FAO

### Victims of disasters



Value: 1.76 Index: 77.1 Source: EM-DAT