

LDC status



Inclusion: 1994

Graduation: Scheduled to graduate in 2024

Reports and resolutions



Inclusion

CDP reports: 1977, 1978, 1994 GA resolution: A/RES/49/133

Graduation

CDP reports: 2012, 2015, 2017, 2018

ECOSOC resolution: E/RES/2015/11

GA resolution: A/RES/70/253, A/RES/75/259

Impact assessment: 2015 Vulnerability profile: 2015

Country statement: 2015 CDP EGM statement
Country presentation: 2015 CDP EGM presentation
Monitoring reports: 2017, 2018, 2019, 2020, 2021

Country reports: 2017

Key figures*

* Data from the 2021 triennial review

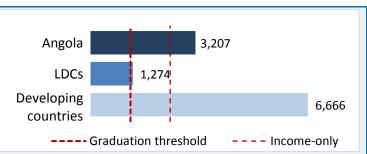
Gross national income (GNI) per capita*



Value: \$3,207

Thresholds

Inclusion: \$1,018 or below Graduation: \$1,222 or above Income-only: \$2,444 or above



Human assets index (HAI)*

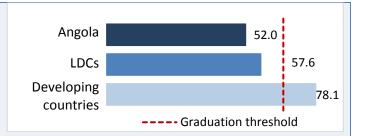


Value: 52.0

Thresholds

Inclusion: 62.0 or below

Graduation: 66.0 or above



HAI indicators*

Under-five mortality rate

÷

Value: 74.7 Index: 60.8

Source: UN IAG for Child Mortality Estimation

Prevalence of stunting



Value: 37.4 Index: 30.2

Source: UNICEF/WHO/World Bank Joint Child

Malnutrition Estimates

Maternal mortality rate



Value: 241 Index: 80.3

Source: UN IAG for Maternal Mortality

Gross secondary school enrolment ratio



Value: 50.7 Index: 45.2 Source: UNESCO

Adult literacy rate



Value: 66.0 Index: 54.7 Source: UNESCO

Gender parity index for gross secondary school enrolment



Value: 0.64 Index: 40.6 Source: UNESCO

Economic and environmental vulnerability index (EVI)*




Value: 45.6

Thresholds

Inclusion: 36.0 or above

Graduation: 32.0 or below



EVI indicators*

Share of agriculture, forestry and fishing in GDP



Value: 9.4 Index: 14.3

Source: UN/DESA, Statistics Division

Remoteness and landlockedness



Value: 59.9 Index: 62.4 Source: CDP

Merchandise export concentration



Value: 0.88 Index: 91.4 Source: UNCTAD

Instability of exports of goods and services



Value: 7.0 Index: 14.0

Source: UN/DESA, Statistics Division

Share of population in low elevated coastal zones



Value: 1.5 Index: 4.4 Source: CIESIN

Share of population living in drylands

*4

Value: 62.7 Index: 62.7 Source: CDP

Instability of agricultural production



Value: 10.2 Index: 47.3 Source: FA0

Victims of disasters



Value: 0.89 Index: 68.1 Source: EM-DAT